RESCUE TOOLS





TABLE OF CONTENTS

TECHNOLOGY & DESIGN

Pentheon Technology	4
CORE Technology	8
Core or cordless?	9
Inclined Cutting	10
Holmatro NCT Cutters	12

CUTTERS

Pentheon cutters	14
Cordless Mini Cutter	15
CORE NCT cutters - Inclined	16
Mini cutter	17

SPREADERS

Pentheon spreaders	1
CORE spreaders	1
Spreaders - Accessories	2

COMBI TOOLS

Pentheon combi tools	22
CORE combi tools	24
Hand-operated combi tools	26
Combi tools - Accessories	27

Pentheon rams - telescopic	28
Pentheon rams - single plunger	29
CORE rams - telescopic	30
Rams - Accessories	31

BATTERIES, CHARGERS AND CABLES

Pentheon	batteries,	chargers	and cables	
	_			

васкраск Ритр	33
Spider Range pumps - SR 10	34
Spider Range pumps - SR 20	35
Spider Range pumps - SR 40	36
Pumps - hand / foot	37

HOSES & HOSE REELS	
Hoses & Hose Reels	38

MISCELLANEOUS

dacks & Wedges	J
/arious Rescue Tools	40
Door Openers	42
Powershore	44
Poscuo Assist Tools	16

LIFTING BAGS / LEAK SEALING

ifting Bags	5
ifting Bags - Accessories	5
lolmatro Offices & Dealers	5
. History of innovation	5




UNPARALLELED SPEED STEPLESS SPEED MAXIMIZATION



Pentheon tools are the fastest rescue tools on the market. A revolutionary mechatronic system inside the tools continuously optimizes the motor and pump settings, to deliver a maximized oil flow over the full pressure range. This provides you, as a rescuer, with unparalleled tool speed at any load.

Where all other rescue tools show a significant decrease in speed when switching to another stage to deal with higher loads, Holmatro Pentheon tools stick to the ideal stepless speed curve.



ULTIMATE CONTROL

TWO-MODE CONTROL HANDLE FOR ULTIMATE SPEED CONTROL

In the rescue business speed is nothing without control. Every second counts, but since you are working near a patient you need to be careful. Therefore our Pentheon tools have ultimate speed control. A unique two-mode control handle offers you the choice, at any time during the rescue operation, to switch between the tool's high-speed and low-speed modes. Within these two modes, the speed is still proportional to how far you turn the handle to its left or right.

Experience ultimate control of the fastest rescue tools ever!

BATTERY MANAGEMENT MADE EASY ON-TOOL CHARGING

Stop swapping batteries! From now on you can charge the battery while it's still on the tool. Simply connect the tool to the charger and the whole charging process will regulate itself. The battery on the tool always has priority over the one on the charger, which will resume charging when the battery on the tool is 100% full. You can connect up to 3 chargers to be powered from a single outlet. This allows you to charge 6 batteries without any management.



MAGNETIC CONNECTOR

Easy connection and no disconnection required: Our On-Tool Charging Cord allows you to grab a tool and walk away with it.

Thanks to the cord's magnetic connector the tool releases itself.







DISCOVER ALL FEATURES
AND BENEFITS ON
HOLMATRO.COM/
PENTHEON

CORE TECHNOLOGY

CORE OR CORDLESS?





HOLMATRO CORE TECHNOLOGY HAS MADE RESCUE PROCEDURES QUICKER, EASIER AND SAFER



Back in 2005 Holmatro introduced a revolutionary new technology that would change the world of rescue and become the new international standard in hydraulic rescue sets. CORE stands for Coaxial Rescue Equipment and replaces the dual hose rescue tool set based on two (separate high- and low-pressure) hoses with four couplers and a valve on the pump for switching between tools. CORE tools only have one hose with one coupler on each end and eliminate the need to operate a valve on the pump, as they can be changed under fl ow. This saves precious set-up time and manpower. In addition, The CORE hose is a mayor step forward in safety. It consists of a high-pressure line inside (and protected by) the low pressure line. This design fully elimates the risk of hydraulic injection.





THE CHOICE IS YOURS

Whether you would like to keep working with a tool-hose-pump system or switch to the latest battery-powered equipment, Holmatro offers you the best of both worlds. It really all depends on what you prefer. While CORE tools are lighter and more compact, the new cordless Pentheon tools have the highest speed ever. Both solutions have their own benefits, but offer you the same reliable performance. Check the comparison below and feel free to contact your local dealer for a product demonstration.

CORE TOOL-HOSE-PUMP SYSTEM	CORDLESS PENTHEON TOOLS
Attached to a pump, mobility limited by hose length	Self-contained, ultimate freedom of movement
Set-up time	No set-up time, immediately ready for use
More storage space	Less storage space (no pump and hoses)
Emissions from the pump (petrol engine)	Emission-free
More maintenance	 Less maintenance (no pump and hoses, no yearly oil and spark plug replacement)
Lower weight	Higher weight
More compact dimensions	Slightly bigger
Equipment diagnostics by authorized Holmatro Service Center	 Holmatro Diagnostics Software available including options for end users

INCLINED CUTTING THE 30° REVOLUTION

With its unitue 30-degree angled jaw, the Holmatro Inclined Cutter improves user comfort and maximizes working space.

Available in various models, see pages 14 and 15.




When cutting high

The body of a car often needs to be cut high up. This means you need to lift the cutter to shoulder level or above. Physically, this is extremely demanding. The Holmatro Inclined Cutter allows users to cut materials well above waist level without unnecessary strain.

When cutting low

The same principle also applies when cutting low on the door hinge or the rocker channel. It is physically demanding, as you need to bend down putting undue strain on your back. Again, the Holmatro Inclined Cutter proves its value: the angled jaw makes cutting in low positions more comfortable.



More room for tool movement

The Holmatro Inclined Cutter offers 30 degrees more working space between the tool and the car. It leaves more room for tool movement, which enhances patient safety and eliminates the need for repeated cutter repositioning.

No unintended leverage

When you need to cut at a low level - through the car's rocker channel, for example - the Holmatro Inclined Cutter with its tilted jaw doesn't need to be positioned close and parallel to the ground. This avoids unwanted leverage and vehicle displacement caused by the tool, which could worsen the patient's medical condition.

WATCH THE VIDEO OR REQUEST A DEMO ON HOLMATRO.COM/ **INCLINED**

HOLMATRO NCT CUTTERS

UNMATCHED PERFORMANCE

Holmatro's New Car Technology Cutters generate high forces and have excellent EN and NFPA performance scores. But in the end, the only thing that counts is their unmatched performance on actual vehicles during life-saving operations.

Tested on the latest car models

At Holmatro we believe in true cutting performance which cannot be reflected by (theoretical) specifications on paper. That is why we keep testing our cutters on the latest and strongest vehicle models. Not only should they be able to perform well on today's toughest cars, they should also have a capacity reserve for he future, when even stronger cars will be driving on our roads. And the good news is: they do! Watch the video on

holmatro.com/en/test.

Ready for the future

With Holmatro cutters you are prepared for the future! During our tests we place an inline pressure gauge in the hose, so we can see how much capacity is left for when it gets even tougher. TEST:
BMW X3, B-PILLAR
SINGLE CUT
CUTTER: CU 5060 I
AV. PRESSURE:
4,351 OUT OF 10,443 PSI



WATCH THE VIDEO ON HOLMATRO.COM/EN/TEST



THANKS TO SMART TOOL DESIGN

NCT blade design

Holmatro's U-shaped New Car Technology blades pull even the strongest new car materials into the cutting recess where they are cut at the highest possible force.








i-Bolt

Holmatro's patented flat central bolt construction (without a blade holder in between!) presses the blades together directly and more tightly. This minimizes blade separation and maximizes cutting performance. An additional advantage of the i-Bolt is that it fits into confined spaces.



Optimized cutting edge

Holmatro's enhanced cutting edge design withstands wear and damage even better.

It ensures a longer life of the blades and superior cutting performance.



PENTHEON CUTTERS



specifications		PCU30CL	PCU40	PCU50	PCU60
art. no. (excl. battery)		151.001.511	151.001.475	159.000.063	159.000.179
NFPA 1936, cutting capac	city	A6 B5 C6 D6 E6 F2	A7 B7 C6 D7 E8 F3	A8 B8 C7 D9 E9 F4	A9 B9 C9 D9 E9 F4
cutter jaw		inclined	inclined	inclined	inclined
theoretical cutting force	lbf.	123,420	171,754	312,260	396,788
blade opening	in.	6.7	6.7	7.2	8.1
weight, ready for use (incl. battery)	lb.	33.7	41.9	47.4	55.1
round bar	in.	1.2	1.4	1.6	1.9
integrated lighting / i-Bolt		√ / √	V/V	√ / √	V / V

Pentheon - Batteries, chargers and cables (see page 32)

Inclined Cutter

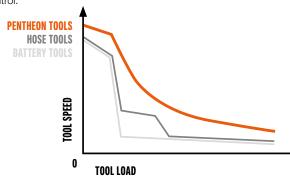
PCU50

-More ergonomics when cutting high or low on the car and more space between the tool and the car/your patient when cutting pillars from the side.



Unparalleled speed & ultimate control

-Fastest rescue tools on the market, thanks to stepless speed maximization. With two-mode control handle for superior speed control.



Battery management made easy

-Stop swapping batteries! Holmatro introduces on-tool charging. The battery on the tool always has priority over the one on the charger. Charge up to 3 batteries simultaneously and up to 6 batteries without any management.



Discover all features and benefits of the Holmatro Pentheon Series on holmatro.com/pentheon

CORDLESS MINI CUTTER



CCU10

specifications		CCU10
art. no. (incl. 2 x 2Ah battery)		151.001.500
cutter jaw		inclined
theoretical cutting force	lbf.	49,458
blade opening	in.	2.3
weight, ready for use (incl. battery)	lb	10.8
round bar	in.	0.9
integrated lighting / i-Bolt		√ / √

required accessory	art. no.
Battery charger CBCH2 (AC-US)	159.000.212



Cordless design

- Immediately ready for use
- Maximum operational freedom
- Requires minimal space in the rescue vehicle



Smart battery technology

- -Up to 70 cuts with one 2Ah battery
- -LED light powered by the main battery
- Part of the Cordless Alliance System (CAS):

 Battery compatible with other professional power tools

Superior cutting performance

- Unique inclined cutter jaw for more freedom in positioning the tool
- Grip teeth on both blades for extra bite when cutting
- -Suitable for cutting car pedals, steering wheels and head rests Also for cutting rebar (USAR), fences, steel bars and chains (grade 43)





Optimum tool control

- Variable speed control: push the button further down to increase the tool's speed
- Start-stop mode to save valuable battery time
- Control slide to switch between opening and closing the tool



CORE NCT CUTTERS - INCLINED

NCT = New Car Technology

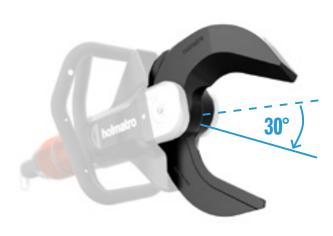


CU 5040 i

specifications		CU 5040 i	CU 5050 i	CU 5060 i
art. no.		150.012.290	150.012.306	150.012.289
NFPA 1936		A7 B7 C6 D7 E8 F3	A8 B8 C7 D9 E9 F4	A9 B9 C9 D9 E9 F4
cutter jaw		inclined	inclined	inclined
blade opening	in.	6.7	7.2	8.1
theoretical cutting force	lbf.	171,754	312,260	396,788
weight, ready for use	lb.	29.1	35.1	43.7
round bar	in.	1.4	1.6	1.9
integrated lighting / i-Bolt		√ / √	V/V	√ / √

Inclined cutter jaw

- Significantly reduces physical strain when cutting the vehicle at high or low levels. Also offers extra working space to improve patient safety and prevent repeated tool repositioning.



Integrated LED lighting

- New LED lighting in the carrying handle: no less than six lights with a higher light output. You can start right away, both during the day and at night, without working in your own shadow.



Ergonomic carrying handle

- Provides greater comfort in various working positions. The Inclined Cutter has one that goes all around the tool, so you can make use of the 30-degree advantage on either side of the vehicle.



MINI CUTTER



CU 4007 C

specifications		CU 4007 C
art. no.		150.012.232
NFPA 1936		V
blade opening	in.	2.3
theoretical cutting force	lbf.	49,458
weight, ready for use	lb.	8.6
round bar	in.	0.8
integrated lighting / i-Bolt		/√





PENTHEON SPREADERS



specifications		PSP40CL	PSP40	PSP50	PSP60
art. no. (excl. battery)		151.001.502	159.000.064	159.000.181	159.000.182
NFPA 1936 compliant		\checkmark	√	√	V
spreading distance	in.	20.1	28.5	28.5	32.3
max. spreading force	lbf.	29,450	62,947	82,280	117,350
min. spreading force (EN 13204)	lbf.	9,667	9,667	12,140	13,938
max. pulling force	lbf.	10,791	11,623	15,062	17,760
max squeezing force	lbf.	10,566	13,264	30,349	28,551
weight, ready for use (incl. battery)	lb.	33.5	42.8	47.3	25
integrated lighting		$\sqrt{}$	V	V	V

Pentheon - Batteries, chargers and cables (see page 32)

Extreme grip spreader tips

PSP40

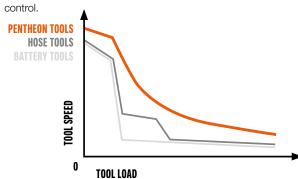
- New design with pointed teeth at both sides that bite into the material. For a superior grip while spreading and crushing.





Unparalleled speed & ultimate control

-Fastest rescue tools on the market, thanks to stepless speed maximization. With two-mode control handle for superior speed control.



Battery management made easy

-Stop swapping batteries! Holmatro introduces on-tool charging. The battery on the tool always has priority over the one on the charger. Charge up to 3 batteries simultaneously and up to 6 batteries without any management.



Discover all features and benefits of the Holmatro Pentheon Series on holmatro.com/pentheon

CORE SPREADERS



SP 5240

specifications		SP 5240	SP 5250	SP 5260
art. no.		150.012.323	150.012.324	150.012.325
NFPA 1936		$\sqrt{}$	$\sqrt{}$	\checkmark
spreading distance	in.	28.5	28.5	32.4
max. spreading force	lbf.	62,947	82,280	117,350
min. spreading force (EN 13204)	lbf.	9,217	11,465	13,938
max. pulling force	lbf.	10,566	15,062	18,434
max. squeezing force	lbf.	13,264	30,349	28,551
weight, ready for use	lb.	32	35.1	43.2
integrated lighting		\checkmark	$\sqrt{}$	\checkmark


Lighter than ever, no concessions

-Optimal performance to weight ratio.

Ergonomic carrying handle

- New design increases operator comfort in various working positions.





New LED lighting in the carrying handle

- No less than six LED lights with a higher light output.
- -You can start your job right away, both during the day and at night, without working in your own shadow.



SPREADERS - ACCESSORIES











acce	ssories	for Pentheon model	for CORE model	art. no.
	Pulling attachment set PAS 01	PSP40CL		150.182.273
1	Pulling attachment set PAS 02	PSP40 PSP50	SP 5240 SP 5250	150.182.274
	Pulling attachment set PAS 03	PSP60	SP 5260	150.182.275
2	Pulling chain set PCS 01	PSP40CL PSP40 PSP50	SP 5240 SP 5250	150.582.152
	Pulling chain set PCS 03	PSP60	SP 5260	150.582.261
3	Pulling chain set in case PCS 02	PSP40CL PSP40 PSP50	SP 5240 SP 5250	150.582.021
	Pulling chain set in case PCS 04	PSP60	SP 5260	150.582.020
4	Cutting tip set CTS 01	PSP40 PSP50	SP 5240 SP 5250	150.006.474
	Cutting tip set CTS 02	PSP60	SP 5260	150.006.466
5	Accessory set in case ACS 01 (2 spreading tips, 2 pulling attachments)	PSP40CL		150.182.289
6	Accessory set in case ACS 02 (2 cutting tips, 2 spreading tips, 2 pulling attachments)	PSP40 PSP50	SP 5240 SP 5250	150.182.288
U	Accessory set in case ACS 05 (2 cutting tips, 2 spreading tips, 2 pulling attachments)	PSP60	SP 5260	151.002.019



PENTHEON COMBI TOOLS





PCT11

specifications		PCT11	PCT14
art. no. (excl. battery)		159.000.170	159.000.171
NFPA 1936, cutting capacity		A5 B5 C5 D6 E4 F3	A5 B5 C5 D6 E4 F3
spreading distance	in.	11.1	14.3
max. spreading force	lbf.	303,492	303,492
min. spreading force (EN 13204)	lbf.	10,791	7,419
max. cutting opening	in.	7.7	10.9
theoretical cutting force	lbf.	60,249	60,249
max. squeezing force	lbf.	9,892	7,644
max. pulling force	lbf.		
weight, ready for use (incl battery)	lb.	30.4	31.3
round bar	in.	0.9	0.9
integrated lighting / i-Bolt		√ / √	√/√

Pentheon - Batteries, chargers and cables (see page 32)

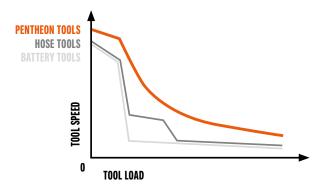
Compact, lightweight and well-balanced

- Easy to carry, handle, transport and store
- Ideal for use in confined spaces



Unparalleled speed & ultimate control

- Fastest rescue tools on the market, thanks to stepless speed maximization. With two-mode control handle for superior speed control.



Discover all features and benefits of the Holmatro Pentheon Series on holmatro.com/pentheon

PENTHEON COMBI TOOLS



PCT50

		DOTES	POTCO
specifications		PCT50	PCT60
art. no. (excl. battery)		159.000.118	159.000.176
NFPA 1936, cutting capacity		A7 B8 C8 D8 E8 F3	A8 B9 C8 D9 E9 F4
spreading distance	in.	15	18.4
max. spreading force	lbf.	418,145	418,145
min. spreading force (EN 13204)	lbf.	9,667	10,004
max. cutting opening	in.	12.6	15.5
theoretical cutting force	lbf.	150,622	208,848
max. squeezing force	lbf.	19,558	19,761
max. pulling force	lbf.	23,380	23,605
weight, ready for use (incl battery)	lb.	44.8	51.6
round bar	in.	1.4	1.6
integrated lighting / i-Bolt		1 //	√ / √

Pentheon - Batteries, chargers and cables (see page 32)

Battery management made easy

-Stop swapping batteries! Holmatro introduces on-tool charging. The battery on the tool always has priority over the one on the charger. Charge up to 3 batteries simultaneously and up to 6 batteries without any management.



Removable tips (models PCT50 and 60)

- The tips can be easily removed by hand. To cut material without crushing it.



Grip tooth / teeth at the inside of each combi tool blade (models PCT50 and 60)

-These prevent the material from being pushed out during cutting.



PENTHEON

Discover all features and benefits of the Holmatro Pentheon Series on holmatro.com/pentheon

CORE COMBI TOOLS



CT 5111 ST

specifications		CT 5111 ST	CT 5114 ST
art. no.		150.012.309	151.000.518
NFPA 1936		A5 B5 C5 D6 E4 F3	A5 B5 C5 D6 E4 F3
spreading distance	in.	11.1	14.25
max. spreading force	lbf.	303,492	303,492
min. spreading force EN 13204	lbf.	10,791	7,419
max. cutting opening	in.	7.7	10.9
theoretical cutting force	lbf.	60,249	60,249
max. squeezing force	lbf.	9,892	7,644
round bar	in.	0.9	0.9
weight, ready for use	lb.	17.4	18.5
integrated lighting / i-Bolt/ rotating handle		/√/√	/ √ / √

Lightweight

- Easy to carry and handle, reducing physical burden.

360° rotatable, flat foldable carrying handle

-11 locking positions for use at any angle.



CT 5114 ST

Multifunctional

- Cutting, spreading, squeezing with one tool.



CORE COMBI TOOLS



CT 5160

specifications		CT 5150	CT 5160
art. no.		151.001.058	150.012.330
NFPA 1936		A7 B8 C8 D8 E8 F3	A8 B9 C8 D9 E9 F4
spreading distance	in.	15	18.4
max. spreading force	lbf.	418,145	418,145
min. spreading force EN 13204	lbf.	9,667	10,004
max. cutting opening	in.	12.6	15.5
theoretical cutting force	lbf.	150,622	208,848
max. squeezing force	lbf.	19,558	19,761
max. pulling force	lbf.	23,380	23,605
round bar	in.	1.4	1.6
weight, ready for use	lb.	32.6	38.8
integrated lighting / i-Bolt		√ / √	√ / √

Large spreading distance and cutting opening - CT 5160

- Gives you great operational flexibility. Cuts wider materials and creates all the space you need.

Unique grip tooth

-For extra bite when cutting. To prevent wider materials from being pushed out of the blades.



Removable spreading tips

-To finish a cut without crushing material between the tips.

Designed in one piece to prevent losing parts. Quick single-handed removal. With reflective markings for optimal visibility.



HAND-OPERATED COMBI TOOLS



HCT 5111 ST

specifications		HCT 5111 ST	HCT 5114 ST
art. no.		150.012.316	151.000.580
spreading	in.	11.1	14.3
max. spreading force	lbf.	303,492	303,492
min. spreading force (EN 13204)	lbf.	10,791	7,419
max. cutting opening	in.	7.7	10.9
theoretical cutting force	lbf.	60,249	60,249
max. squeezing force	lbf.	9,892	7,644
weight, ready for use	lb.	19.2	20.1
round bar	in.	0.9	0.9
integrated lighting / i-Bolt / rotating	handle	/ √ / √	/ √ / √

Self-contained with integrated 2-stage pump

- For optimal freedom of movement.
- Rapid deployment: simply fold out the pump handle and start pumping.


Pump handle foldable and rotatable

- Easy carrying and storage.
- -Can be used in any position.
- Also easy to use in confined spaces.

360° rotatable, flat foladable carrying handle

-11 locking positions for use at almost any angle





COMBI TOOLS - ACCESSORIES





acce	ssories	for Pentheon model	for CORE model	for hand- operated model	art. no.
1	Pulling attachment set PAS 07	PCT50 PCT60	CT 5150 CT 5160		150.182.078
2	Pulling chain set PCS 03	PCT50 PCT60	CT 5150 CT 5160		150.582.261
3	Accessory set in case ACS 04	PCT50 PCT60	CT 5150 CT 5160		150.182.365
4	Pulling chain set in case PCS 04	PCT50 PCT60	CT 5150 CT 5160		150.582.020
5	Carrying / backpack harness			HCT 5111 ST HCT 5114 ST	150.553.115

PENTHEON RAMS - TELESCOPIC



specifications 159.000.185 159.000.207 art. no. (excl. battery) NFPA 1936 compliant yes yes 30,574 30,574 spreading force 1st plunger 14,613 14,613 spreading force 2nd plunger lbf. 8.5 15.9 spreading stroke 1st plunger 7.6 15 in. spreading stroke 2nd plunger 16 31 (total) spreading stroke 15.2 / 31.2 22.8 / 53.7 retracted / extended length

Pentheon - Batteries, chargers and cables (see page 32)

Smart ram extension

weight, ready for use (incl battery)

integrated lighting / laser pointer

-When you connect the optional extension pipe the ram will automatically adapt its force to the new maximum length. Now you have one ram for all applications, including cross ramming from one side of the car to the other.



lb.

34.2

 $\sqrt{/}$

Integrated laser pointer

- Integrated in the ram head, the laser pointer marks the exact spot where the ram will touch the car construction. It helps you position the tool first time



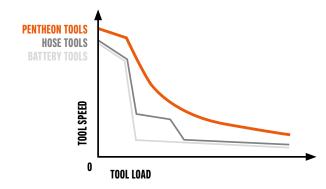
right, which saves time and is safer for the patient. If you would need to retract the ram to reposition it, the car construction could spring back and re-entrap your patient. The laser pointer can help you avoid this risk.

Unparalleled speed & ultimate control

43.9

 $\sqrt{/}$

- Fastest rescue tools on the market, thanks to stepless speed maximization. With two-mode control handle for superior speed control.



Discover all features and benefits of the Holmatro Pentheon Series on holmatro.com/pentheon

PENTHEON RAMS - SINGLE PLUNGER





PRA40

specifications		PRA40	PRA50
art. no. (excl. battery)		159.000.183	159.000.184
spreading force	lbf.	30,574	30,574
spreading stroke	in.	8.5	16
retracted / extended length	in.	15.2 / 23.6	22.8 / 38.8
weight, ready for use (incl. battery)	lb.	31.3	39.5
integrated lighting / laser pointer		√ / √	√ / √

Pentheon - Batteries, chargers and cables (see page 32)

Smart ram extension

- When you connect the optional extension pipe the ram will automatically adapt its force to the new maximum length. Now you have one ram for all applications, including cross ramming from one side of the car to the other.



Double carrying handle

 For easy tool placement on both sides of the car and easier holding of the ram inside the car, where space is limited.
 Made of a high-grade synthetic

- Made of a high-grade synthetic polymer: an extremely tough and elastic material that always returns into its original shape. Damage-proof!



Battery management made easy

-Stop swapping batteries! Holmatro introduces on-tool charging. The battery on the tool always has priority over the one on the charger. Charge up to 3 batteries simultaneously and up to 6 batteries without any management.



Discover all features and benefits of the Holmatro Pentheon Series on holmatro.com/pentheon

CORE RAMS - TELESCOPIC



TR 5350 LP

specifications		TR 5340 LP	TR 5350 LP	TR 5370 LP
art. no.		150.032.102	150.032.101	150.032.100
NFPA 1936 compliant		\checkmark	V	$\sqrt{}$
spreading force 1st plunger	lbf.	48,784	48,784	51,931
spreading force 2nd plunger	lbf.	22,706	22,706	24,954
spreading stroke 1st plunger	in.	5.9	14.8	17.7
spreading stroke 2nd plunger	in.	4.9	13.8	16.7
(total) spreading stroke	in.	10.8	28.5	34.5
plunger type		telescopic	telescopic	telescopic
retracted/extended length	in.	13.2 / 24	22 / 50.6	25 / 59.5
weight, ready for use	lb.	20.3	32.2	37.3
speed valve / integrated lighting / laser pointer		$\sqrt{/\sqrt{/}}$	1 / 1 / 1	1 /1/1

Integrated laser pointer – patent pending

-To help you hit the right spot in one go, which saves time and is safer for the patient.






RAMS - ACCESSORIES



acce	essories		for model	art. no.
1	Extension pipe TRE 01	250 mm	TR 5340 LP	150.182.337
2	Extension pipe TRE 02	450 mm	TR 5340 LP	150.182.336
3	Extension pipe TRE04	220	PTR40 PTR50 PRA40 PRA50	151.001.771
4	Extension pipe TRE05	440	PTR40 PTR50 PRA40 PRA50	151.001.902

Ram support HRS 22 (NCT) (see page 46) Cross ram support set XRS01 (see page 46)



PENTHEON - BATTERIES, CHARGERS AND CABLES





7

rec	uired accessories	art. no.
1	Battery PBPA287 (7.0 Ah)	151.000.583
acc	cessories	art. no.
2	Battery Charger PBCH2 (AC-US)	151.000.742
2	Battery Charger PBCH3 (DC)	151.000.632
3	Mains Power Connector PMC2 (US)	151.000.743
4	Tool Diagnostic Cord PTDC1	151.000.508
5	Battery Diagnostic Tool PBDT1	151.000.509
6	On-Tool Charging Cord POTC1	151.000.499
7	Daisy Chain Power Cord DCPC1	151.000.503



BACKPACK PUMP



Backpack Pump GBP10EVO3

specifications		GBP10EVO3
art. no. (excl. battery)		159.000.168
engine		electric, battery-driven: 28 VDC - 700 W
pump type		2-stage axial
number of tool connections		1
capacity oil tank	OZ.	21.5
capacity oil tank (effective)	OZ.	14.4
weight, ready for use 1)	lb.	16.5
continuous operation	per battery	30 minutes during common vehicle extrications



¹⁾ including battery, hydraulic oil and coupler

requ	ired accessories	for model	art. no.
1	Battery BPA 286 (6.0 Ah)	GBP10EVO3	151.000.307
acce	essories		art. no.
	Battery charger BCH1 (220 - 240 VAC)		150.182.208
2	Battery charger BCH2 (100 - 120 VAC)	GBP10EVO3	150.182.209
	Battery car charger BCH3, 12-24 VDC		150.182.286
3	Battery pouch	GBP10EVO3	150.182.214
4	Mains power connector BMC1 (220 - 240 VAC)	GBP10EVO3	150.182.206
4	Mains power connector BMC2 (100 - 120 VAC)	GBF 10EVO3	150.182.207

Emission-free

- Ideal for powering rescue equipment in confined spaces like tunnels, trains and collapsed buildings.
- Healthier for rescuers and patients.

All weather proof

- -Suitable for use at below zero temperatures, down to -4 $^{\circ}\text{F.}$
- Suitable for use in wet weather conditions.







SPIDER RANGE PUMPS - SR 10



SR 10 PC 1 E

specifications		SR 10 PC 1
art. no.		158.152.175
EN 13204 ¹⁾		STO
NFPA 1936		\checkmark
engine		petrol: 2.1 HP - 1.6 kW
pump type		3-stage axial
number of tool connections		1
capacity oil tank oz.		96
weight, ready for use 2)	lb.	32

¹⁾ EN 13204: STO = Single Tool Operation | ²⁾ including hydraulic and engine oil, fuel and coupler

Large hydraulic oil capacity

-Pump can be used with any tool including the biggest rams

Hydraulic oil level indicator

- For quick and easy monitoring of oil level from the outside of the pump.
- Also on SR 20 (see page 41).



Soft-grip carrying handle

- Better grip.
- Ergonomic design for improved carrying balance: pump easier to carry.

SR 10 - accessories	art. no.
Quick Fix & Release Bracket (see page 41) 1)	150.062.188
Mounting plate pump side	150.062.189
Angled mounting plate truck side	150.062.193
LED light Spider range	590.000.343
CORE elbow connector	150.182.176

¹⁾ delivered with fastening material

3-stage pump technology

- Much higher flow/speed in 2nd stage for quicker rescue operations.
- Lower flow/speed in 3rd stage for more tool control.

Compact and lightweight

- Ergonomic design.
- Easy to carry.
- Easy to store.



SPIDER RANGE PUMPS - SR 20



SR 20 PC 2 E

specifications		SR 20 PC 2	SR 20 HC 2 R
art. no.		159.000.100	158.152.223
EN 13204 1)		МТО	MTO
NFPA 1936		√	V
engine		petrol: 3.3 HP - 2.5 kW	230 VAC - 60 Hz - 1 Ph
pump type		2 x 3-stage axial pump	3-stage axial pump
number of tool connections		2	2
capacity oil tank oz.		146.8	146.8
weight, ready for use 2)	lb.	51.1 ²⁾	72.3 ³⁾

¹⁾ EN 13204: STO = Single Tool Operation, MTO = Multiple Tool Operation | ²⁾ including hydraulic and engine oil, fuel and couplers | ³⁾ including hydraulic oil and coupler(s)

3-stage pump technology

- Much higher flow/speed in 2nd stage for quicker rescue operations.
- -Lower flow/speed in 3rd stage for more tool control.

Large hydraulic oil capacity

- Pump can be used with any tool including the biggest rams (STO model)
- Enough oil to operate any two rescue tools at the same time (MTO models).

Compact and lightweight

- Ergonomic design.
- Easy to carry.
- -Easy to store.

SR 20 - accessories	art. no.
Quick Fix & Release Bracket 1)	150.062.188
Mounting plate pump side	150.062.190
Angled mounting plate truck side	150.062.193
LED light Spider range	590.000.343
CORE elbow connector	150.182.176

¹⁾ delivered with fastening material

Quick Fix & Release Bracket (optional)*

- For quick and easy access to the pump in your rescue vehicle.
- Saves time during rescue operations.
- Saves space in rescue vehicle.
- -Less physical strain on rescuers when pulling out and putting back the pump.

* not for SR 20 GC 1 and SR 20 HC 2 R





SPIDER RANGE PUMPS - SR 40



SR 40 PC 2

specifications		SR 40 PC 2
art. no.		158.152.183
EN 13204 ¹⁾		MTO
NFPA 1936		\checkmark
engine		gas: 5.5 HP - 4.1 kW
pump type		3-stage axial pump
number of tool connections		2
capacity oil tank	OZ.	214.4
weight, ready for use 2)	lb.	81.6 ²⁾

¹⁾ MTO = Multiple Tool Operation | 2) including hydraulic and engine oil, fuel and couplers | 3) including hydraulic oil and couplers

3-stage pump technology

- Much higher flow/speed in 2nd stage for quicker rescue operations.
- Lower flow/speed in 3rd stage for more tool control.

SR 40 - accessories	Art. No.
LED light Spider range	590.000.343
CORE elbow connector	150.182.176

Hydraulic Oil Level Indicator



PUMPS - HAND / FOOT / AIR



PA 18 H 2 C

specifications		single hose 1)	single hose 1)		CORE	
		PA 04 H 2 S	PA 09 H 2 S	PA 09 H 2 C	PA 18 H 2 C	PA 18 F 2 C
art. no.		150.142.046	150.142.068	150.142.054	150.142.056	150.142.060
number of tool connections 2)		1	1	1	1	1
number of stages		2	2	2	2	2
operation		hand	hand	hand	hand	foot
capacity oil tank	OZ.	13.9	30.4	30.4	60.9	60.9
weight, ready for use 3)	lb.	7.7	10.6	10.6	17	18.5

¹⁾ for use with single acting tools only | ²⁾ EN 13204: STO = Single Tool Operation | ³⁾ including hydraulic oil and coupler



HOSES & HOSE REELS

CORE hoses	art. no.	color	length (ft.)	weight (lb.) 1)	
Hose CORE 4' black	158.572.159		4	2.5	
Hose CORE 6' black	158.572.160		6	3	
Hose CORE 6' blue	158.572.146		6	3	
Hose CORE 6' green	158.572.147		6	3	
Hose CORE 6' orange	158.572.145		6	3	
Hose CORE 10' black	158.572.162		10	4.5	
Hose CORE 16' black	158.572.131		16	6	
Hose CORE 16' blue	158.572.127		16	6	
Hose CORE 16' green	158.572.133		16	6	
Hose CORE 16' orange	158.572.124		16	6	
Hose CORE 32' black	158.572.130		32	11	
Hose CORE 32' blue	158.572.128		32	11	
Hose CORE 32' green	158.572.132		32	11	
Hose CORE 32' orange	158.572.125		32	11	
Hose CORE 50' black	158.572.164		50	16.5	
Hose CORE 50' blue	158.572.129		50	16.5	
Hose CORE 50' green	158.572.138		50	16.5	
Hose CORE 50' orange	158.572.126		50	16.5	
1) weight with couplers and filled with oil					

single hoses	art. no.	color	length (in.)
Hose 16' assembly single line red	158.572.050		16
Hose 16' assembly single line blue	158.572.049		16



safety ratio all hoses 4:1 = 41771 psi

CORE hoses 16 ft.

hose reels CORE (single)	art. no.	color	length (ft.) 1)	dimensions (in.)		weight (lb.) 2)
HR 5420 O	158.072.116		65	20.7 x 9.9 x 20.5		42.8
HR 5420 B	158.072.117		65	20.7 x 9.9 x 20.5		42.8
hose reels CORE (double)	art. no.	color	length (ft.) 1)	dimensions (in.)		weight (lb.) 2)
HR 5520 OB	158.072.121		2 x 65	20.7 x 19.6 x 20.5		85.5
hose reels CORE (electric rewind)	art. no.	color	length (ft.) 1)	dimensions (in.)	hose reel version	weight (lb.) 2)
DHR100C CORE reel LH blue	158.072.044		100	19 x 21.5 x 18	Left	89.3
DHR100C CORE reel LH orange	158.072.043		100	19 x 21.5 x 18	Left	89.3
DHR100C CORE reel RH blue	158.072.036		100	19 x 21.5 x 18	Right	89.3
DHR100C CORE reel RH orange	158.072.035		100	19 x 21.5 x 18	Right	89.3

¹⁾ each length available in the colours indicated 2) weight inclusive hose with couplers and filled with oil



Foldable handle for hose rolling on single and double hose reels

- To save valuable storage space in your truck.
- -Quick & easy to use: handle folds out and locks in one step.





Double Hose Reel HR 5520 OB

JACKS & WEDGES

aluminium jacks		HLJ 50 A 6	HLJ 50 A 10
art. no.		150.112.060	150.112.059
lifting capacity	lbf.	114653	114653
closed height	in.	5.9	7.7
stroke	in.	2.4	4.1
weight, ready for use	lb.	15.4	19.2



toe jack		TJ 3610
art. no.		158.012.025
max. capacity on saddle	lbf.	26,527
max. capacity on toe	lbf.	22,031
lifting height / plunger stroke	in.	9,8
closed height	in.	17,6
min. insertion height toe	in.	2,2
weight, ready for use	lb.	45,2







VARIOUS RESCUE TOOLS

concrete crusher		CC 23
art. no.		150.012.295
max. opening	in.	9.1
max. crushing force	lbf.	25,403
shape of tip		pointed
weight ready for use	lb.	42.1

- Heavy-duty: designed to quickly break away large, thick pieces of
- -Limited dust: supports a clear view at the rescue scene.
- No vibrations: prevents risk of secondary collapse.
- -Ideal to use in combination with mini cutter for cutting re-bar.
- More silent than use of rescue saw: only pump produces sound.



CC 23



CU 4007 C or SMC 5006





- Designed for heavy-duty work

- The crusher hardly generates any dust

pipe squeezer		HPS 60 AU
art. no.		158.012.051
max. squeezing force	lbf.	33,047
max. outside ø pipe	in.	2.4
max. wall thickness pipe	in.	0.2
weight, ready for use	lb.	19



HPS 60 AU





VARIOUS RESCUE TOOLS




SMC 5008 ST

special materials cutter	r	SMC 5008 ST
art. no.		151.001.357
max. cutting opening	in.	1
max. cutting force	lbf.	52,156
weight, ready for use	lb.	10.1
dimensions	in.	14.1 x 2.2 x 5.9

mini cutter HMC 8 U - single ad	art. no.		
Mini Cutter Set HMC8U PA 04; Co elbow and 30 cm pigtail hose, har storage box			158.012.149
max. cutting force	lbf.	18,740	
depth / width of jaw	in.	1.6	
weight, ready for use	lb.	6.6	







DOOR OPENERS



HDO 100

door opener kit		HDO 100 ^{¹)}
art. no.		159.000.123
max. spreading force	lbf.	22,481
stroke	in.	5.1
weight, ready for use	lb.	14.8

 9 with 360° rotating swivel, 1 ft pigtail hose and 360° rotatable carrying handle + hand pump PA 04 H 2 S with hose, delivered in synthetic carrying / storage box.



DOOR OPENERS





GDR 200 EVO 3

door ram		GDR200EVO3	DR200ST
art. no.		159.000.165	151.001.346
max. pushing force	lbf.	15,961	15,961
retracted length	in.	28.7	23.5
stroke	in.	11.8	11.8
extended length	in.	40.5	35
weight, ready for use	lb.	29.5	16.8

DR200ST



req	uired accessories (GDR200EVO3)	art. no.
1	Battery BPA 286 (6.0 Ah)	151.000.307
	Battery charger BCH1 (220 - 240 VAC)	150.182.208
2	Battery charger BCH2 (100 - 120 VAC)	150.182.209
	Battery car charger BCH3, 12-24 VDC	150.182.286
acc	essories (GDR200EVO3)	art. no.
3	Mains power connector BMC1 (220 - 240 VAC)	150.182.206
3	Mains power connector BMC2 (100 - 120 VAC)	150.182.207
4	Battery pouch	150.182.214
5	Carrying / backpack harness	150.553.115
•	, 3,	



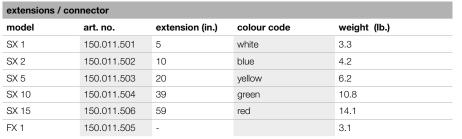
POWERSHORE

struts with hydraulic cylinder - 100 kN. / 10.1 t.						
model	art. no.	locking system	retracted length (in.)	stroke (in.)	weight (lb.)	
HS 1 Q 5 FL	150.011.547	auto-lock	24.9	9.9	22.7	
HS 1 Q 10 FL	150.011.536	auto-lock	43	9.9	28.7	
HS 1 L 5+	150.011.543	locknut	22.6	9.9	20.3	
HS 1 L 10+	150.011.537	locknut	40.8	9.9	26.2	
struts with pneumatic cylinder - 4 kN. / 0.4 t.						
AS 3 Q 5 FL	150.011.546	auto-lock	24.9	9.9	18.5	
AS 3 Q 10 FL	150.011.545	auto-lock	43	9.9	24.7	
AS 3 L 5+	150.011.532	locknut	22.6	9.9	16.1	
AS 3 L 10+	150.011.531	locknut	40.8	9.9	22.3	
manual (mechanical) struts						
MS 2 L 2 +	150.011.538	thread	9.8	5	6	
MS 2 L 5 +	150.011.533	locknut	22.6	9.8	14.8	

Auto-lock: plunger with automatic locking mechanism that locks in steps of 0.375 in. Retracting the plunger is only possible after releasing the locking mechanism.

Locknut: plunger with thread and Locknut. When the plunger is extended the Locknut can be

Thread: plunger with thread. When the plunger is extended the thread is self-retaining.



Connector FX1: with female snap-lock system on both sides. To connect the male end of an extension with one of the heads. In this way it is possible to make a fixed shore without the use of a strut.

Operation hydraulic PowerShore

- Handpump, weight ready for use 19.6 lb.



Operation pneumatic PowerShore

- Double control unit, pressure reducer, air hoses and air bottle.

SX 2

HS 1 L 5+

AS3Q5FL

MS 2 L 2+







One lightweight shoring and lifting system for every rescue situation



-Vehicle extrication









-Heavy vehicle rescue

-Urban search and rescue

POWERSHORE

accessories					
Flat head	(4-1)	V-block head small	P.	Adjustable hook wrench	0
art. no.: 150.011.509		art. no.: 150.011.516		art. no.: 150.581.689	
Flat head with nailing plate		V-block head large	G .	Rope with carbine hook	
art. no.: 150.011.541		art. no.: 150.011.522	4	art. no.: 150.011.548	
Tilting head max. angle 45°	丑	Cone head		Rubber anti-roll block	0
art. no.: 150.182.038	1	art. no.: 150.011.517	3	art. no.: 150.113.057	
Tilting head with nailing plate max. angle 45°	五	Cross head	ente	Storage / carrying bag accessories	Secure :
art. no.: 150.182.048	-	art. no.: 150.011.523	Car	art. no.: 150.011.005	
Beam support head 6 in., with nailing holes		Pointed head	0	Storage / carrying bag struts and extensions	
art. no.: 150.011.513		art. no.: 150.011.524	all	art. no.: 150.011.006	0.00
Beam support head 4 in., with nailing holes		Base support plate can support 3 swivel heads	-	2-way block; to support 2 tilting heads	
art. no.: 150.011.514		art. no.: 150.011.519	A september	art. no.: 150.062.074	
L-support head with nailing holes	4.09	Trench support plate to support 2 swivel heads	1	3-way swivel head	TO 2
art. no.: 150.011.520	-	art. no.: 150.011.549		art. no.: 150.062.075	-
Swivel head	OF THE PARTY	Tensioning belt load 2,248 lbf.			
art. no.: 150.182.046		art. no.: 390.511.073	2		

Snap-lock system

- All items can be connected within seconds.



Shoring at various angles possible



Reflective colour coding of extensions indicating length



See also separate PowerShore brochure and www.holmatro.com for various advisory sets

22.481 lbf. hydraulic lifting capacity



Lightweight

- Easy to carry.
- Easy to assemble and quick to position.





RESCUE ASSIST TOOLS

ram support		HRS 22	HRS 22 NCT
art. no.		150.181.011	150.003.105
max. load	lbf.	52.830	52.830
weight	lb.	17	32.8

- -Suitable for every door sill: HRS 22 NCT for wider door sills and B-pillars of new model cars.
- Various positioning bars for different ramming angles.
- NCT version with teeth providing grip and profiled bars to prevent tilting of the ram.



HRS 22 NCT



HRS 22

cross ram support set		XRS01
art. no.		151.001.164
max. load	lbf	22,054
weight	lb	27.6





XRS 01

RESCUE ASSIST TOOLS

V-Strut		
art. no.		150.062.158
max. axial load	lbf.	3,597
closed length	in.	42.5
number of stroke step	S	24
stroke step size	in.	1.18
total stroke	in.	28.35
extended length	in.	70.9
weight	lb.	17.4

- Vehicle stabilization strut with integrated head, base plate and tensioning belt with hook and ratchet mechanism.
- All-in-one solution, no loose parts that may get lost.
- Ready for immediate use.
- Unique auto-lock system.
- -Fast set-up in just 15 seconds.



chocks & blocks				
Set A	Set B			
art. no. 158.562.004	art. no.	158.562.005		
2 x Step chock	2 x Lock block low	1		
2 x Wedge small	2 x Lock block me	dium		
2 x Wedge large	2 x Lock block hig	h		
	2 x Wedge small			
	2 x Wedge large			



- -Virtually indestructable, longer lifespan than wood.
- Non-slip interlocking profile.





tool station		
art. no.		150.182.044
dimensions (L x W)	in	8.2 x 6.6
weight	lb	8.2

- Durable, water- and dirt-repellent PVC coated polyester.
- -Foldable, so easy to carry and store.



RESCUE ASSIST TOOLS

airbag protection cover Secunet III		
art. no.		350.182.089
weight	lb.	1.8

- Easy to install, within seconds.
- For all passenger cars, modern vans, heavy goods vehicles and
- In synthetic storage box with wall-mounting bracket.

sharp edge protection covers		SEP 5
art. no.		150.581.676
	dimensions in	contents
cover with Velcro	10.2 x 11.8	2 x
blanket with magnets	23.6 x 23.6	2 x
	59 x 23.6	1 x

- Wear-resistant, fire-retardant polyester, water-repellent.
- -Blankets with magnets for instant attachment to a vehicle.
- Washable (magnets are removable).


protection shield		
art. no.		150.182.045
dimensions (L x W)	in.	35.4 x 19.7
weight	lb.	6.4

- Ensures optimal safety for the patient.
- Made of thick yet flexible PVC material.
- Transparent for continuously monitoring of the patient.
- -With 4 handles to hold in any position.









RESCUE ASSIST TOOLS

Glass-Master		
art. no.		150.182.060
weight	lb.	2.2

- Glass Master, to cut through laminated wind shield. Including window punch and mounting clips.



- Window punch for quick crushing of side windows of a car in case of an emergency.

Seatbelt Cutter			
art. no.		980.005.022	
dimensions (L x W x H)	in.	6.1 x 1.7 x 0.2	

- For quick cutting of a seat belt that is blocked after impact.

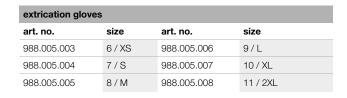














LIFTING BAGS



HLB 16, 21, 31, 38

lifting bags -	lifting bags - max. working pressure 12 bar					
model	art. no.	max. effective lifting force (lbf.)	max. inflation height (in.)	dimensions (L x W x H) (in.)	weight (lb.)	
HLB 2	350.321.021	4,721	3.7	7.9 x 6.3 x 0.9	1.5	
HLB 6	350.321.022	12,364	5.6	11.2 x 9.6 x 0.9	3.3	
HLB 8	350.321.023	18,434	7	13.2 x 11.6 x 0.9	4.6	
HLB 11	350.321.025	24,729	8.2	15.9 x 12.8 x 1	7.1	
HLB 16	350.321.026	34,845	9.3	18.4 x 15.4 x 1	9.9	
HLB 21	350.321.027	47,210	10.5	20.4 x 17.3 x 1	12.3	
HLB 31	350.321.028	68,792	12.6	23.9 x 20.9 x 1.1	18.3	
HLB 38	350.321.030	83,179	13.9	26.1 x 23 x 1.1	22	
HLB 53	350.321.031	116,901	16.2	30.2 x 27.2 x 1.1	33.1	
HLB 63	350.321.032	139,382	18	32.6 x 29.5 x 1.1	37.5	
HLB 85	350.321.034	192,212	21.7	37.3 x 34.3 x 1.1	50.7	
HLB 96	350.321.033	211,320	22.2	38.9 x 35.8 x 1.1	55.1	





LIFTING BAGS



HSB 92, 74, 40, 27

stack bags - max. working pressure 12 bar					
model	art. no.	max. effective lifting force (lbf.)	max. inflation height (in.)	dimensions (L x W x H) (in.)	weight (lb.)
HSB27	151.000.948	59,574	6.7	20.5 x 20.5 x 1.1	20.3
HSB40	151.000.949	75,985	6.7	24.4 x 24.4 x 1.1	28.7
HSB74	151.000.950	147,924	6.7	33.1 x 33.1 x 1.1	52.5
HSB92	151.000.951	185,467	6.7	36.2 x 36.2 x 1.1	61.7



LIFTING BAGS - ACCESSORIES

air hoses					
item	description	length (in.)	art. no.	HLB	HSB
1	Air hose AH 5 Y	16	358.570.001	$\sqrt{}$	\checkmark
2	Air hose AH 5 B	16	358.570.002	$\sqrt{}$	\checkmark
3	Air hose AH 5 O	16	358.570.003	$\sqrt{}$	\checkmark
4	Air hose AH 10 Y	32	358.570.006	√	√
5	Air hose AH 10 B	32	358.570.005	√	\checkmark
6	Air hose AH 10 O	32	358.570.004	√	√

accessories					
item	description	art. no.	HLB	HSB	
7	Control unit HDC 12	350.182.095	√	\checkmark	
8	Control unit HTC12	151.002.137	√	√	
9a	Pressure Reducer PRV 12 LP - CGA-346	358.182.000	√	√	
9b	Pressure Reducer PRV 12 HP - CGA-347	358.182.001			
10	Connection piece	350.582.430	√	√	
11	Shut-off hose SOH 12	358.570.007	√	√	
12	Lifting eyes set (2 pieces) **	350.182.129	√		
13	Air adapter set AAS 12	151.000.223	√	√	
14	Slider pads set (3 pieces) *	151.000.180	√		

 $^{^{\}star}$ Standard for models HLB 11 and up | ** Optional for models HLB 31 and up



HOLMATRO OFFICES AND

All over the world

Thanks to our worldwide sales and service network there's always a Holmatro representative nearby, ready to assist you!

Find your nearest Holmatro representative on holmatro.com



Disclaimer - While the greatest care has been devoted to the content, it is possible that the information in this document is incorrect or incomplete. Holmatro B.V. and its affiliated companies (here-after: Holmatro) cannot be held liable in any way for the consequences of activities undertaken based on this document. If you have any doubts about the correctness or completeness of the information, you shall contact Holmatro (phone number: +31 (0)162-589200). Nothing from this document can be copied and/or made public in any way without the explicit authorization



With two high-tech production plants in the Netherlands and the USA, the strictest quality, safety and performance standards in the market and a history of groundbreaking product innovations, Holmatro is the world's leading rescue tool supplier. We are very proud to see that Holmatro tools are the first choice of many fire & rescue professionals around the globe.

DOUBLE PLUNGER RAM

First ram with twin plungers. Designed to double the spreading distance without the risk of a plunger bending.



CORE TECHNOLOGY

The world's first single hose / single coupler system. A turning point in rescue tool technology, making rescue procedures safer, quicker and easier.





First cutter with a 30-degree angled jaw, improving user comfort and maximizing working space.



A HISTORY OF INNOVATION

1968 1969 1970 1971 1972 1973 1974 1975 1976 1977 1978 1979 1980 1981 1982 1983 1984 1985 1986 1987 1988 1989 1990 1991 1992 1993 1994 1995 1996 1997 1998 1999 2000 2001 2002 2003 2004 2005 2006 2007 2008 2009 2010 2011 2012 2013 2014 2015 2016 2017 2018 2019 2020 2021 2022



720 BAR WORKING PRESSURE

First hydraulic rescue tools operating at a pressure higher than 500 bar.

The birth of lighter and more compact rescue equipment.

PERSONAL POWER PUMP

The first lightweight, mobile rescue pump enabling one man to carry a full set of tool, pump and hoses on his own.



CUTTERS

First cutter with
U-shaped NCT (New
Car Technology) blades,
specially designed to cut
new car construction.



BATTERY TOOLS

First high-performance battery-powered rescue tools. Easy to carry and handle thanks to a low weight (< 15 kg incl. battery).



ENTHEON SERIES

Unparalelled speed, ultimate control and the unrestrained performance to keep working in all circumstances.

Miles ahead of all other rescue tools in the market.





YOU CAN COUNT ON US, FOR LIFE

holmatro.com

- f Holmatro Rescue World
- @HolmatroRescue
- holmatrorescue
- HolmatroRescue